

SIDE LOADER

Standard SL-LR, SL-RL Hooded SLH-LR, SLH-RL

RACK CONVEYOR WAREWASHER ACCESSORIES

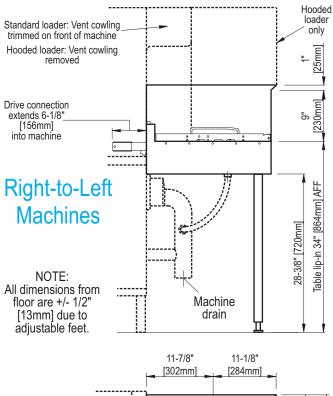
The clean solution

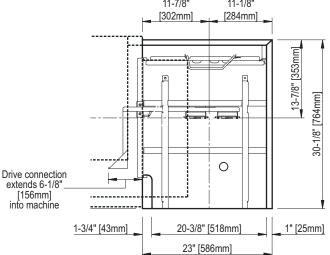
MEIKO's side loader accessory provides a reliable way to make the most use of limited space in the dishroom.

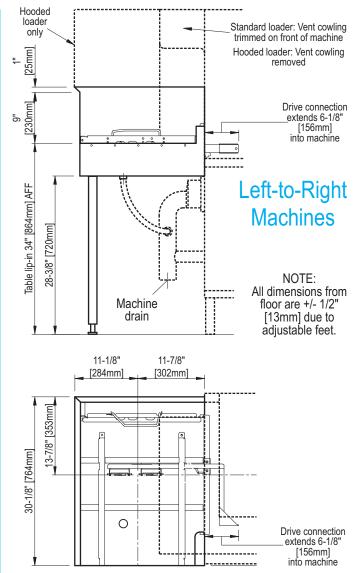
Racks pushed into the front of the loader are engaged by an extension of the dishmachine's conveyor drive, and are automatically advanced into the dishmachine. Because the loader is powered by the MEIKO rack conveyor dishmachine, racks are automatically advanced at the correct speed and no electrical connection is required.

The side loader is available in standard or hooded versions, and may be used with K-Series, K-Tronic Series and M-iQ Series rack conveyor dishmachines.







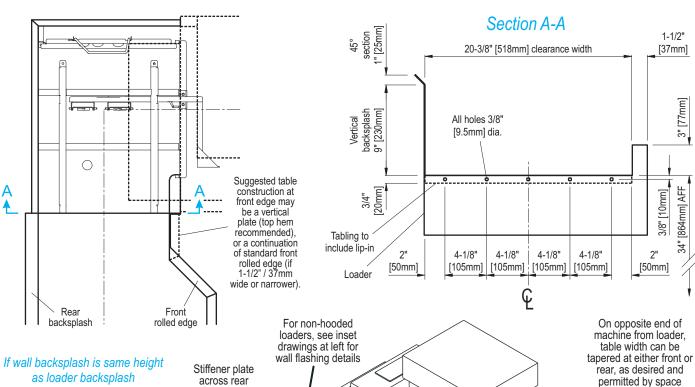


1" [25mm]

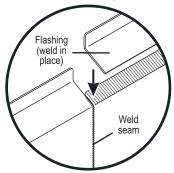
20-3/8" [518mm]

23" [586mm]

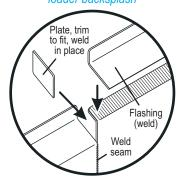
1-3/4" [43mm]



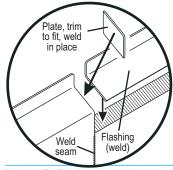
as loader backsplash



If wall backsplash is lower than loader backsplash



If wall backsplash is higher than loader backsplash



of panel seam

(weld in place)

Technical Specifications: Overall Dimensions 23"W x 30-1/8"D (586x764mm) Standard Loader: • Backsplash height 9" vertical + 1" at 45° (10" total) (230mm + 25mm, 255mm total) Hooded Loader: • Overall height, standard machine 57-7/8" (1470mm) • Overall height, tall-hood machine....... 65-7/8" (1673mm) Wall clearances As per table design

Note: All specifications are subject to change without notice based on MEIKO's dedicated product improvement program.
MEIKO • 1349 Heil Quaker Blvd. • LaVergne, TN 37086 • (800) 55-MEIKO • www.meiko.us • sales @meiko.us

At time of ordering,

restrictions.

please specify:
Dishmachine Series K-Series K-Tronic Series M-iQ Series
Loader Type Standard (SL) Hooded (SLH)
5 1 11 4 5 11

Direction of Operation Left-to-Right (-LR)

Right-to-Left (-RL)

Page 2 • SL Side Loader • Updated 8-13